

Meta-Analysis the Effect of Asthma Comorbidity on the Mortality of COVID-19 Patients

Siti Mar'atul Munawaroh¹), Hanung Prasetya²), Bhisma Murti¹)

¹⁾Masters Program in Public Health, Universitas Sebelas Maret ²⁾Health Polytechnics, Ministry of Health Surakarta

ABSTRACT

Background: COVID-19 is an infectious disease that spread throughout the world in December 2019. The risk factors for mortality of COVID-19 patients depend on comorbid diseases. Most of the comorbid diseases associated with COVID-19 deaths consist of hypertension, diabetes, obesity, cardiovascular disease, chronic obstructive pulmonary disease, chronic kidney disease, and asthma. This study aims to analyze the effect of comorbid asthma on mortality in COVID-19 patients.

Subjects and Method: This was a meta-analysis study using PRISMA flowchart guidelines. The article search process was carried out between 2020-2021 using databases from PubMed, Google Scholar and Scopus. Based on the database, there were 15 articles that met the inclusion criteria. The analysis was carried out using the RevMan 5.3 software.

Results: The 15 articles reviewed in the meta-analysis showed that comorbid asthma increased the mortality risk of COVID-19 patients and was statistically significant (aOR = 1.18; CI 95% = 1.02to 1.36; p = 0.030).

Conclusion: Asthma comorbidities increase the mortality of COVID-19 patients.

Keywords: Asthma, mortality, COVID-19, SARS-CoV 2

Correspondence:

Siti Mar'atul Munawaroh. Masters Program in Public Health, Universitas Sebelas Maret. Jl. Ir. Sutami 36A, Surakarta 57126, Central Java. Email: sitimaratulo8@gmail.com. Mobile: +62 821-3329-5468.

Cite this as:

Munawaroh SM, Prasetya H, Murti B (2021). Meta-Analysis the Effect of Asthma Comorbidity on the Mortality of COVID-19 Patients. J Epidemiol Public Health. 06(02): 256-267. https://doi.org/-10.26911/jepublichealth.2021.06.02.12



Journal of Epidemiology and Public Health is licensed under a Creative Commons Attribution-NonCommercial-ShareAlike 4.0 International License

BACKGROUND

COVID-19 is an infectious disease that spread throughout the world in December 2019 (Huang, et al., 2020). Update on COVID-19 cases as of July 16, 2021, there are 188,655,968 confirmed cases of COVID-19 worldwide, including 4,067,517 deaths (WHO, 2020). COVID-19 is caused by Severe Acute Respiratory Syndrome Coronavirus 2 (SARS-CoV-2). Common symptoms of COVID-19 infection include fever (83%-98%), cough (50%-82%), fatigue (25%-44%), shortness of breath (19%-55%), and muscle aches (11 %-44%) (Chen et al., 2020).

Risk factors for mortality in COVID-19 patients include age, presence of comorbid diseases, secondary infection, and increased blood levels of inflammatory indicators (Ruan et al., 2020). Most of the comorbid diseases associated with COVID-19 mortality consist of hypertension (Sun et al., 2020; Grasselli, et al., 2020), diabetes (Sticchi et al., 2021; Corcoles et al., 2020; Charoenngam et al., 2021), obesity (Kurniawati et al., 2021; Kim et al., 2021) cardiovascular disease (Shi et al., 2020), cerebrovascular disease (Fang et al., 2020), chronic obstructive pulmonary disease (Kar et al., 2021), cardiac injury disease (Song et al., 2020), and chronic kidney disease (La-Pena et al., 2020; Williamson et al., 2020).

The American Academy of Allergy, Asthma & Immunology considers asthma a risk factor for COVID-19 (CDC, 2020; Abrams et al., 2020). Several studies in China reported underlying respiratory disease as a comorbidity among hospitalized patients with COVID-19 (Zhou et al., 2020; Huang et al., 2020; Xu et al., 2020; Li et al., 2020; Zhang et al., 2020) with some specifically mentioning asthma.

Based on the large number of COVID-19 cases that afflict asthmatic patients and the need for appropriate prevention and treatment, researchers are interested in conducting a meta-analysis of the effect of asthma comorbidities on mortality of COVID-19 patients. This study aims to analyze the effect of comorbid asthma on mortality of COVID-19 patients in hospital, with a meta-analysis of previously conducted primary studies.

SUBJECTS AND METHOD

1. Study Design

This research was conducted using a metaanalysis research design with PRISMA flow chart guidelines. Article searches were performed using the following databases: PubMed, Google Scholar and Scopus. Some of the keywords used were: "asthma AND (Mortality OR Death) AND COVID-19 OR SARS-CoV-2.".

2. Inclusion Criteria

The inclusion criteria for this research article were full paper cohort study articles,

articles using English, adjusted Odds Ratio (aOR) relationship size, COVID-19 patient subjects, patient mortality outcomes.

3. Exclusion Criteria

The exclusion criteria for this research article were the statistical results of bivariate analysis, and articles that did not use English.

4. Operational Definition

Articles included in this study are PICOadjusted. The article search was carried out taking into account the eligibility criteria determined using the following PICO model: Population= COVID-19 patients, Intervention= asthma comorbidity, Comparison= no asthma comorbidity, Outcome= mortality.

Asthma is a chronic inflammatory airway disease characterized by wheezing, coughing, and tightness in the chest due to airway obstruction, and belongs to the group of chronic respiratory diseases. Asthma is categorized as asthmatic and non-asthmatic. The measurement scale is categorical.

Mortality is determined by the status of death in patients diagnosed with COVID-19. Mortality was categorized as dead and alive. The measurement scale is categorical.

5. Instrument Study

Research is guided by the PRISMA flow diagram and assessment of the quality of research articles using the Critical Appraisal Skills Program tool (CASP, 2018). The 12 questions used are as follows:

- 1. Did the study address a clearly focused issue?
- 2. Was the cohort recruited in an acceptable way?
- 3. Was the exposure COVID-19 accurately measured to minimize bias?
- 4. Was the outcome (status mortality) accurately measured to minimize bias?
- 5. Have the authors identified allimportant confounding factors? Have the authors took account of the

confounding factors in the design and/or analysis?

- 6. Was the follow-up of subjects complete enough? Was the follow-up of subjects long enough?
- 7. Was the result of this study reported in aOR?
- 8. How precise were the results?

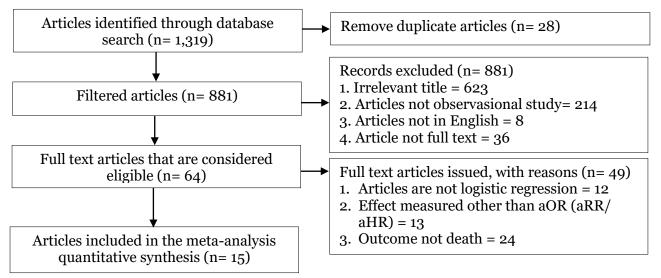
6. Data Analysis

Research data were analyzed using the RevMan 5.3 application, to calculate the effect size and heterogeneity of the study. The results of data processing are presented in the form of forest plots and funnel plots.

- 9. Do you believe the results?
- 10. Can the results be applied to the local population?
- 11. Do the results of this study fit with other available evidence?
- 12. What are the implications of this study for practice?

RESULTS

The article review process using the PRISMA flowchart can be seen in Figure 1. The total articles obtained were 10 articles spread across 4 continents, namely America, Europe, Asia and Africa.





 Tabel 1. The Quality Assessment of the Cohort Study on Effect of Asthma

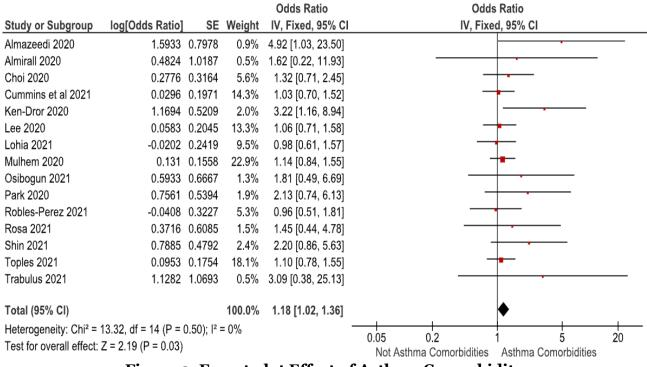
 Comorbidity on Mortality of COVID-19 Patients

Criteria								Total				
1	2	3	4	5	6	7	8	9	10	11	12	_
2	2	2	2	2	2	2	1	2	2	2	2	23
2	2	2	2	2	2	2	2	2	2	2	2	24
2	2	2	2	2	2	2	2	2	2	2	2	24
2	2	2	2	2	2	2	2	2	2	2	2	24
2	2	2	2	2	2	2	2	2	2	2	2	24
2	2	2	2	2	2	2	2	2	2	2	2	24
2	2	2	2	2	2	2	2	2	2	2	2	24
2	2	2	2	2	2	2	2	2	2	2	2	24
2	2	2	2	2	2	2	2	2	2	2	2	24
2	2	2	2	2	2	2	2	2	2	2	2	24
2	2	2	2	2	2	2	2	2	2	2	2	24
2	2	2	2	2	2	2	2	2	2	2	2	24
2	2	2	2	2	2	2	2	2	2	2	2	24
2	2	2	2	2	2	2	2	2	2	2	2	24
2	2	2	2	2	2	2	1	2	2	2	2	23
	2 2 2 2 2 2 2 2 2 2 2 2 2 2 2 2 2 2 2	2 2 2 2 2 2 2 2 2 2 2 2 2 2 2 2 2 2 2 2	$\begin{array}{cccccccccccccccccccccccccccccccccccc$	$\begin{array}{cccccccccccccccccccccccccccccccccccc$	$\begin{array}{cccccccccccccccccccccccccccccccccccc$	$\begin{array}{c ccccccccccccccccccccccccccccccccccc$	$\begin{array}{c ccccccccccccccccccccccccccccccccccc$	$\begin{array}{cccccccccccccccccccccccccccccccccccc$	1 2 3 4 5 6 7 8 9 2 2 2 2 2 2 2 1 2 2 <td>$\begin{array}{c ccccccccccccccccccccccccccccccccccc$</td> <td>$\begin{array}{c ccccccccccccccccccccccccccccccccccc$</td> <td>$\begin{array}{c ccccccccccccccccccccccccccccccccccc$</td>	$\begin{array}{c ccccccccccccccccccccccccccccccccccc$	$\begin{array}{c ccccccccccccccccccccccccccccccccccc$	$\begin{array}{c ccccccccccccccccccccccccccccccccccc$

Note: Answer 2= Yes; Answer 1= Can't tell; Answer 0= No

a. Forest plot

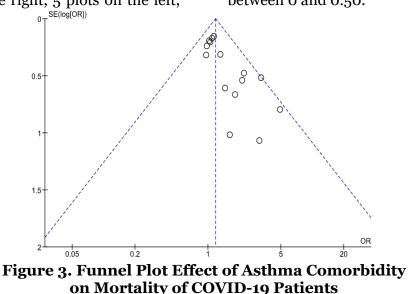
The forest plot in Figure 2 shows that COVID-19 patients with comorbid asthma have a mortality risk of 1.18 times compared to COVID-19 patients without comorbid asthma and the results are statistically significant (aOR= 1.18; CI 95%= 1.02 to 1.36; p= 0.030).





b. Funnel plot

The funnel plot in Figure 3 shows publication bias with an overestimated effect characterized by an asymmetric distribution between the right and left plots. There are 9 plots on the right, 5 plots on the left, and 1 plot touching the vertical line. The plot on the right of the graph appears to have a standard error (SE) between 0 and 1.50. The plot on the left of the graph appears to have a standard error (SE) between 0 and 0.50.



Author	Study	Country	Study	Samp	le Size	Р	Ι	С	0	aOR
(Year)	Period	-	Design	Total	Asma (%)	(Population)	(Intervention)	(Comparison)	(Outcome)	(CI 95%)
Almazeed i et al. (2020)	24 February to 20 April 2020	Kuwait	Retrospective cohort	1,096	43 (3.9)	Adult patients aged 25-75 years confirmed COVID-19	Obesity, Diabetes mellitus, hypertensi, chronic kidney failure, and asthma	Without comorbid asthma	Mortality	aOR= 4.92 (1.03 to 23.44)
Almirall et al. (2020)	29 February to 4 April 2020	Spanish	Retrospective cohort	486	13 (4.0)	Adult patient 56 years old confirmed COVID-19	Hypertensi, obesity, cancer, asthma, heart disease, autoimmune, COPD, and cancer	Without comorbid asthma	Mortality	aOR= 1.62 (0.22 to 7.52)
Choi et al. (2020)	January to 15 May 2020	Korea	Retrospective cohort	7,590	218 (2.9)	Inpatients aged 0-70 year with COVID-19 mild to severe symptoms	Asthma	Without comorbid asthma	Mortality	aOR= 1.32 (0.71 to 2.45)
Cummins et al. (2021)	1 February to 30 June 2020	UK	Retrospective cohort	1,781	244 (13.7)	Adult patient aged 16 years confirmed COVID-19	obesity, asthma, cancer, chronic heart disease, COPD, Diabetes mellitus, hypertension, and stroke	Without comorbid asthma	Mortality	aOR= 1.03 (0.70 to 1.50)
Ken-Dror et al. (2020)	March to April 2020	UK	Prospective cohort	429	42 (12.8)	Adult patient aged 70 years with confirmed COVID-19 hospitalized	Hypertensi and asthma	Without comorbid asthma	Mortality	aOR= 3.22 (1.16 to 8.92)
Lee et al. (2020)	20 January to 27 May 2020	UK	Retrospective cohort	7,272	686 (9.4)	Adult patients aged 20-70 confirmed year	asthma, hypertension, Diabetes mellitus, and heart failure	Without comorbid asthma	Mortality	aOR= 1.06 (0.71 to 1.59)
Lohia et al. (2021)	10 March to 30 June 2020	United States of America	Retrospective cohort	1,871	134 (7.2)	COVID-19 patient age adult 18 years old laboratory confirmed	Hypertension, Diabetes mellitus, asthma kidney failure, cancer, heart disease and stroke	Without comorbid asthma	Mortality	aOR= 0.98 (0.61 to 1.58)
Mulhem et al. (2020)	13 March to 29 April 2020	United States of America	Retrospective cohort	3219	429 (13.3)	Inpatients aged 65- 85 confirmed year COVID-19	Diabetes mellitus, hypertension, asthma, COPD, chronic kidney disease, and obesity	Without comorbid asthma	Mortality	aOR= 1.14 (0.84 to 1.55)

Munawaroh et al.	/ Effect of Asthma	Comorbidity on th	e Mortality of COV	ID-19 Patients
------------------	--------------------	-------------------	--------------------	----------------

Author Study		Country	Study	Sample Size		Р	Ι	С	0	aOR
(Year)	Period		Design	Total	Asma (%)	(Population)	(Intervention)	(Comparison)	(Outcome)	(CI 95%)
Osibogun et al. (2021)	27 February to 6 July 2020	Nigeria	Retrospective cohort	2,184	45 (2.1)	Inpatients aged 33- 55 years confirmed COVID-19	Hypertension, Diabetes mellitus, disease kidney failure, cancer, and asthma	Without comorbid asthma	Mortality	aOR= 1.81 (0.49 to 6.65)
Park et al. (2020)	15 February to 24 April 2020	Korea	Retrospective cohort	2,269	67 (3.2)	Inpatient aged 55 confirmed year COVID-19	COPD, chronic kidney disease, and asthma	Without comorbid asthma	Mortality	aOR= 2.13 (0.74 to 6.13)
Robles- Perez et al. (2021)	March to December 2020	Mexico	Retrospective cohort	75,595	2403 (3.2)	Adult patient >65 confirmed year COVID-19 being treated at hospital	Obesity, cancer, asthma, chronic kidney disease, diabetes mellitus, and cancer	Without comorbid asthma	Mortality	aOR= 0.96 (0.51 to 1.79)
Rosa et al. (2021)	27 February to 15 June 2020	Italy	Retrospective cohort	1,538	23 (1.5)	Social Security Workers confirmed COVID-19 61-83 years old	Diabetes mellitus, hypertension, cardiovascular, COPD and asthma	Without comorbid asthma	Mortality	aOR= 1.45 (0.44 to 4.78)
Shin et al. (2021)	21 January to 30 April 2020	Korea	Retrospective cohort	5,571	128 (2.3)	Adult patient age 40- 85 confirmed year COVID-19 being treated in hospital	Hypertension, asthma, failure heart, asthma, kidney disease chronic and liver disease	Without comorbid asthma	Mortality	aOR= 2.20 (0.86 to 5.59)
Toples et al. (2021)	March 16 to August 24, 2020	UK	Retrospective cohort	473,13 9	306 (0.1)	COVID-19 confirmed patients aged 60-74 years who are hospitalized	Asthma	Without comorbid asthma	Mortality	aOR= 1.10 (0.78 to 1.54)
Trabulus et al. (2021)	15 March to 1 May 2020	Turkey	Retrospective cohort	336	20 (6.0)	COVID-19 patient age 69 year with confirmation laboratory	Diabetes mellitus, asthma, hypertension, cancer, COPD and heart disease	Without comorbid asthma	Mortality	aOR= 3.09 (0.38 to 24.96)

DISCUSSION

This systematic review and meta-analysis research raised the theme of the influence of asthma comorbidities on mortality in COVID-19 patients. The independent variable analyzed was asthma comorbidity. The dependent variable analyzed was COVID-19 mortality. This study discusses asthma comorbidities, this is considered important because it is considered a high risk group for the severity and even mortality of COVID-19 patients (CDC, 2020).

The primary studies that met the criteria were 15 articles from 3 Americas, 6 from Europe, 4 from Asia, and 1 from America. This study shows that asthma comorbidity is statistically significant in influencing mortality of COVID-19 patients. The forest plot results show the magnitude of the effect of comorbid asthma on mortality of COVID-19 patients, which is 1.18 increasing mortality of COVID-19 patients (aOR= 1.18; CI 95%= 1.02 to 1.36; p= 0.030). The heterogeneity of the research data shows I^2 = 0% so that the distribution of the data is declared homogeneous (fixed effect model).

Asthma comorbidity may increase the risk of mortality in COVID-19 patients, these results are in accordance with the hypothesis. According to research Choi et al. (2020) showed that asthma is a risk factor for increased mortality in COVID-19 patients in Korea. The research of Choi et al. (2020) recommends that doctors advise asthma patients to routinely use asthma medications during the COVID-19 pandemic. This is supported by research by Lee et al. (2020) showed that asthmatic patients who had experienced an acute exacerbation prior to COVID-19 increased COVID-19 mortality. Research by Shin et al. (2021) showed that COVID-19 patients with asthma were more likely to be in critical condition requiring ventilation and have a higher risk of mortality.

The results of the study were in line with those conducted by Almazeedi et al. (2020) which stated that asthma comorbidity was a risk factor for mortality in COVID-19 patients in Kuwait (aOR= 4.92; CI 95%= 1.03 to 23.44; p= 0.046). Other similar studies were found in the UK (Fong et al., 2021), South America (Mato et al., 2020), Turkey (Trabulus et al., 2021) and Spain (Almirall et al., 2020).

The results of this study are not in line with Sunjaya et al. (2020) which showed that a 14% (CI 95%= 0.80 to 0.94) risk of contracting COVID-19 was lower in people with asthma. There are several possible explanations for the reduced risk of mortality, including the observation that people with high Th2 asthma can lower the angiotensin-converting-enzyme-2 (ACE-2) receptor, thereby reducing the risk of SARS-CoV-2 infection (Jackson et al., 2020). Other evidence from the Asthma Research Program suggests that inhaled corticosteroid therapy is associated with lower ACE-2, which makes it harder for the virus to enter the body (Peters et al., 2020; Jakson et al., 2020). Interferon levels in asthmatics are hypothesized to be protective against the cytokine storm that occurs in COVID-19 patients (Carli et al., 2020). This can provide reduced susceptibility to COVID-19 and less severe disease progression.

Another inconsistent study conducted by Lee et al. (2021) who stated that comorbid asthma reduces the risk of COVID-19 mortality in Korea. Similar results were found in the United States (Arshad et al., 2020; Izurieta et al., 2021; Kelly et al., 2021; Yehia et al., 2020; Vaughn et al., 2021), France (Beltramo et al., 2020), Brazil (Castro et al., 2021), Ireland (Bennet et al., 2021), Belgium (Calmes et al., 2021), Mexico (Parra-Bracamonte., 2020; Martos Munawaroh et al./ Effect of Asthma Comorbidity on the Mortality of COVID-19 Patients

Benítez et al., 2021) and the UK (Perez-Guzman et al., 2020; Atkins et al., 2020).

AUTHOR CONTRIBUTION

Siti Mar'atul Munawaroh is the main researcher who chooses the topic, searches for and collects research data. Hanung Prasetya and Bhisma Murti analyzed data and reviewed the research documents.

FUNDING AND SPONSORSHIP

This study is self-funded.

CONFLICT OF INTEREST

There is no conflict of interest in this study.

ACKNOWLEDGEMENT

We are very grateful to database providers PubMed, Google Scholar, and Scopus.

REFERENCES

- Abrams EM, Szefler SJ (2020). Managing asthma during COVID-19: an example for other chronic conditions in children and adolescents. J Pediatr. 222: 221-226. https://doi.org/10.1016/j.jpeds.2020.04.049.
- Almazeedi S, Al-Youha S, Jamal MH, Al-Haddad M, Al-Muhaini A, Al-Ghimlas F, Al-Sabah S (2020). Characteristics, risk factors and outcomes among the first consecutive 1096 patients diagnosed with COVID-19 in Kuwait. EclinicalMedicine. 24 (2020): 100448. DOI: 10.1016/j.eclinm.2020.100448.
- Almirall A, Kostov B, Mas-Heredia M, Vilanova-Rotllan S, Sequeira-Aymar E, Sans-Corrales M, Sant-Arderiu E, et al. (2020). Prognostic factors in Spanish COVID-19 patients: A case series from Barcelona. PLoS One. 15(8): e0237960. DOI: 10.1371/journal.pone.0237960.
- Arshad S, Kilgore P, Chaudhry ZS, Jacobsen G, Wang DD, Huitsing K, Brar I,

et al (2020). Treatment with hydroxychloroquine, azithromycin, and combination in patients hospita-lized with COVID-19. Int J Infect Dis. 97: 396-4-03. DOI: 10.1016/j.ijid.-2020.06.099.

- Atkins JL, Masoli JAH, Delgado J, Pilling LC, Kuo CL, Kuchel GA, Melzer D (2020). Preexisting Comorbidities Predicting COVID-19 and Mortality in the UK Biobank Community Cohort. J Gerontol A Biol Sci Med Sci. 75(11): 2224-2230. DOI: 10.1093/ge-rona/glaa183.
- Beltramo G, Cottenet J, Mariet AS, Georges M, Piroth L, Tubert-Bitter P, Bonniaud P, et al. (2021). Chronic respiratory diseases are predictors of severe outcome in COVID-19 hospitalised patients: a nationwide study. Eur Respir J. 2004474. DOI: 10.1183/13993003.0-4474-2020.
- Bennett KE, Mullooly M, O'Loughlin M, Fitzgerald M, O'Donnell J, O'Connor L, Oza A, et al. (2021). Underlying conditions and risk of hospitalisation, ICU admission and mortality among those with COVID-19 in Ireland: a national surveillance study. Lancet Reg Health Eur. 100097. DOI: 10.10-16/j.lanepe.2021.100097.
- Calmes D, Graff S, Maes N, Frix AN, Thys M, Bonhomme O, Berg J, et al. (2020) Asthma and copd are not risk factors for icu stay and death in case of sarscov2 infection. J Allergy Clin Immunol Pract. 9(1): 160-169. DOI: 10.10-16/j.jaip.2020.09.044.
- Carli G, Cecchi L, Stebbing J, Parronchi P, Farsi A (2021). Is asthma protective against COVID-19? Allergy. 2021(76): 866-936. DOI: 10.1111/all.14426.
- Castro MC, Gurzenda S, Macário EM, França GVA (2021). Characteristics, outcomes and risk factors for mortality of 522 167 patients hospitalised

with COVID-19 in Brazil: a retrospective cohort study. BMJ Open. 11(5): e049089. DOI: 10.1136/bmjopen-20-21-049089.

- Centers for Disease Control and Prevention (2020). Coronavirus disease 2019 (COVID-19). Retrieved from: https://www.cdc.gov/coronavirus/2019-ncov/need-extra-precautions/peopleat-higher-risk.html.
- Charoenngam N, Alexanian SM, Apovian CM, Holick MF (2020). Association between hyperglycemia at hospital presentation and hospital outcomes in covid-19 patients with and without type 2 diabetes: a retrospective cohort study of hospitalized inner-city CO-VID-19 patients. Nutrients. 13(7): 2199. DOI: 10.3390/nu13072199.
- Chen N, Zhou M, Dong X, Qu J, Gong F, Han Y, Qiu Y et al. (2020). Epidemiological and clinical characteristics of 99 cases of 2019 novel coronavirus pneumonia in Wuhan, China: a descriptive study. Lancet. 395-(10223): 507-513. DOI: 10.1016/S0140-6736-(20)30211-7.
- Choi YJ, Park JY, Lee HS, Suh J, Song JY, Byun MK, Cho JH, et al. (2020). Effect of asthma and asthma medication on the prognosis of patients with COVID-19. Eur Respir J. 57(3): 200-2226. DOI: 10.1183/13993003.02226-2020.
- Corcoles A, Satue-Graciaa E, Vila-Rovirab A, Diego-Cabanesa C, Forcadell-Perisa MJ, Ochoa-Gondar O (2020). Development of a predictive prognostic rule for early assessment of COVID-19 patients in primary care settings. Atencion Primaria. 53 (2021): 102-118. https://doi.org/10.1016/j.aprim.-2021.102118.
- Cummins L, Ebyarimpa I, Cheetham N, Tzortziou Brown V, Brennan K,

Panovska-Griffiths J (2021). Factors associated with COVID-19 related hospitalisation, critical care admission and mortality using linked primary and secondary care data. Influenza Other Respir Viruses. 15(5): 577-588. DOI: 10.1111/irv.12864.

- Fang X, Li S, Yu H, Wang P, Zhang Y, Chen Z, Li Y, et al. (2020). Epidemiological, comorbidity factors with severity and prognosis of COVID-19: A systematic review and meta-analysis. Aging. 12(13): 12493–12503. DOI: 10.18-632/aging.103579.
- Fong WCG, Borca F, Phan H, Moyses HE, Dennison P, Kurukulaaratchy RJ, Haitchi HM (2021). Asthma did not increase in-hospital COVID-19-related mortality in a tertiary UK hospital. Clin Exp Allergy. 51(7): 939-941. DOI: 10.1111/cea.13855.
- G, Greco M, Zanella A, Albano G, Antonelli M, Bellani G, Bonanomi E, et al. (2020). Risk factors associated with mortality among patients with covid-19 in intensive care units in Lombardy, Italy. JAMA Intern Med. 180(10): 1345-1355. DOI: 10.1001/jamainternmed.2020.3539.
- Huang K, Yang T, Xu J, Yang L, Zhao J, Zhang X, Bai C, et al. (2019). Prevalence, risk factors, and management of asthma in China: a national crosssectional study. Lancet. 394(10196): 407-418. DOI: 10.1016/S0140-6736-(19)31147-X.
- Huang C, Wang Y, Li W, Ren L, Zhao J, Hu Y, Zang L, et al. (2020). Clinical features of patients infected with 2019 novel coronavirus in Wuhan, China. Lancet. 395(10223): 497-506. DOI: 10.1016/S0140-6736(20)30183-5.
- Izurieta HS, Graham DJ, Jiao Y, Hu M, Lu Y, Wu Y, Chillarige Y, Wernecke et al. (2021). Natural history of coronavirus

disease 2019: risk factors for hospitalizations and deaths among >26 million us medicare beneficiaries. J Infect Dis. 223(6): 945-956. DOI: 10.1093/infdis/jiaa767.

- Jackson DJ, Busse WW, Bacharier LB, Kattan M, O'Connor GT, Wood RA, Visness CM, et al. (2020). Association of respiratory allergy, asthma, and expression of the SARS-CoV-2 receptor ACE2. J Allergy Clin Immunol. 146(1): 203-206.e3. DOI: 10.1016/j.jaci.2020.04.009.
- Kar S, Chawla R, Haranath SP, Ramasubban S, Ramakrishnan N, Vaishya R, Sibal A, et al. (2020). Multivariable mortality risk prediction using machine learning for COVID 19 patients at admission (AICOVID). Sci Rep. 11(12-801). https://doi.org/10.1038/s4159-8-021-92146-7.
- Kelly JD, Bravata DM, Bent S, Wray CM, Leonard SJ, Boscardin WJ, Myers LJ, et al. (2021). Association of social and behavioral risk factors with mortality among US veterans with COVID-19. JAMA network open. 4(6): e2113031. https://DOI.org/10.1001/jamanetworkopen.2021.13031
- Ken-Dror G, Wade C, Sharma S, Law J, Russo C, Sharma A, Joy E, et al. (2020).
 COVID-19 outcomes in UK centre within highest health and wealth band: a prospective cohort study.
 BMJ Open. 10(11): e042090. DOI: 10.1136/bmjopen-2020-042090.
- Kim D, Adeniji N, Latt N, Kumar S, Bloom PP, Aby ES, Perumalswami P (2021). Predictors of Outcomes of COVID-19 in Patients with Chronic Liver Disease: US Multi-center Study. Clin Gastroenterol Hepatol. 19(7): 1469–1479. https://doi.org/10.1016/j.cgh.20-20.09.027.
- Kurniawati O, Prasetya H, Murti B (2021).

Meta-analysis the effects of obesity and type 2 diabetes mellitus on covid-19 mortality. J Epidemiol Public Health. 06(02): 177-191. https://doi.org/-10.26911/jepublichealth.2021.06.02.0 5.

- La-Pena JE, Rascon-Pacheco RA, Ascencio-Montiel IJ, Gonzalez-Figueroa E, Fernandez-Garate JE, Medina-Gomez OS, Borja-Bustamante P (2021). Hypertension, diabetes and obesity, major risk factors for death in patients with COVID-19 in Mexico. Arch Med Res. 52(4): 443-449. DOI: 10.1016/j.arcmed.2020.12.002.
- Lee SC, Son KJ, Han CH, Jung JY, Park S (2020). Impact of comorbid asthma on severity of coronavirus disease (COVID-19). Sci Rep. 2020(10): 2180-5. DOI: 10.1038/s41598-020-77791-8.
- Lohia P, Sreeram K, Nguyen P, Choudhary A, Khicher S, Yarandi H, et al. (2021). Preexisting respiratory diseases and clinical outcomes in COVID-19: a multihospital cohort study on predominantly African American population. Respir Res. 2021(22): 37. DOI: 10.1186/s12931-021-01647-6.
- Li X, Xu S, Yu M, Wang K, Tao Y, Zhou Y, Tao Y, et al. (2020). Risk factors for severity and mortality in adult COVID-19 inpatients in Wuhan. J Allergy Clin Immunol. 110-118. https:-//doi.org/10.1016/j.jaci.2020.04.006.
- Martos-Benítez FD, Soler-Morejón CD, García-Del Barco D (2021). Chronic comorbidities and clinical outcomes in patients with and without COVID-19: a large population-based study using national administrative healthcare open data of Mexico. Intern Emerg Med. 16(6): 1507-1517. DOI: 10.1007/s11739-020-02597-5.
- Mato AR, Roeker LE, Lamanna N, Allan JN, Leslie L, Pagel JM, Patel K, et al.

(2020). Outcomes of COVID-19 in patients with CLL: a multicenter international experience. Blood. 136-(10): 1134-1143. DOI: 10.1182/blood.-2020006965.

- Mulhem E, Oleszkowicz A, Lick D (2021). 3219 hospitalised patients with COVID-19 in Southeast Michigan: a retrospective case cohort study. BMJ Open 2021(11): e042042. DOI: 10.11-36/bmjopen-2020-042042.
- Osibogun A, Balogun M, Abayomi A, Idris J, Kuyinu Y, Odukoya O, et al. (2021). Outcomes of COVID-19 patients with comorbidities in southwest Nigeria. PLoS One 2021(16): e0248281. https://DOI.org/10.1371/journal.pon e.0248281.
- Park BE, Lee JH, Park HK, Kim HN, Jang SY, Bae MH, Yang DH, et al. (2021). Impact of cardiovascular risk factors and cardiovascular diseases on outcomes in patients hospitalized with COVID-19 in Daegu Metropolitan City. J Korean Med Sci. 36(2): e15. DOI: 10.3346/jkms.2021.36.e15.
- Parra-Bracamonte GM, Lopez-Villalobos N, Parra-Bracamonte FE (2020). Clinical characteristics and risk factors for mortality of patients with COVID-19 in a large data set from Mexico. Ann Epidemiol. 2020(52): 93-98.e2. DOI: 10.1016/j.annepide-m.2020.08.005.
- Perez-Guzman PNP, Daunt A, Mukherjee S, Crook P, Forlano R, Kont MD, et al. (2020). Clinical characteristics and predictors of outcomes of hospitalized patients with coronavirus disease 2019 in a multiethnic london national health service trust: a retrospective cohort study. Clin Infect Dis. 2020 (ciaa1091): 1-11. https://DOI.org-/10.1093/cid/-ciaa1091.
- Peters MC, Sajuthi S, Deford P, Christenson S, Rios CL, Montgomery MT, Wood-

ruff PG, et al. (2020). COVID-19-related Genes in Sputum Cells in Asthma. Relationship to Demographic Features and Corticosteroids. Am J Respir Crit Care Med. 202(1): 83-90. DOI: 10.1164/rccm.202003-08210C.

- Robles-Pérez E, González-Díaz B, Miranda-García M, Borja-Aburto VH (2021). Infection and death by COVID-19 in a cohort of healthcare workers in Mexico. Scand J Work Environ Health. 47(5): 349-355. DOI: 10.5271/sjweh.-3970.
- Rosa FG, Palazzo A, Rosso T, Shbaklo N, Mussa M, Boglione L, et al. (2021). Risk factors for mortality in COVID-19 hospitalized patients in Piedmont, Italy: results from the multicenter, regional, CORACLE registry. J. Clin. Med. 10(9): 1951. https://DOI. org/-10.3390/jcm10091951
- Ruan Q, Yang K, Wang W, Jiang L, Song J (2020). Clinical predictors of mortality due to COVID-19 based on an analysis of data of 150 patients from Wuhan, China. Intensive Care Med. 46: 846–848. DOI: 10.1007-/s00134-020-05991-x.
- Shi S, Qin M, Shen B, Cai Y, Liu T, Yang, Gong W, et al. (2021). Association of cardiac injury with mortality in hospitalized patients with covid-19 in Wuhan, China. JAMA Cardiol. 5(7): 802-810. DOI:10.1001/jamacardio.2020.-0950.
- Shin EK, Choi HY, Hayes N (2021). The anatomy of COVID-19 comorbidity networks among hospitalized Korean patients. Epidemiol Health. 2021(43): e2021035. DOI: 10.4178/epih.e2021-035.
- Song J, Park DW, Cha J, Seok H, Kim JY, Park J, Cho H (2020). Clinical course and risk factors of fatal adverse outcomes in COVID 19 patients in

Korea: a nationwide retrospective cohort study. Sci Rep. 11(10066). DOI: 10.1038/s41598-021-89548-y.

- Sticchi A, Cereda A, Toselli M, Esposito A, Palmisano A, Vignale D, Nicoletti V, et al. (2021). Diabetes and mortality in patients with COVID-19: Are we missing the link? Anatol J Cardiol. 25(6): 376-9 DOI: 10.5152/Anatol-JCardiol.2021.29132.
- Sun Y, Guan X, Jia L, Xing N, Cheng L, Liu B, Zhang S, et al. (2020). Independent and combined effects of hypertension and diabetes on clinical outcomes in patients with COVID-19: A retrospective cohort study of Huoshen Mountain Hospital and Guanggu Fangcang Shelter Hospital. J Clin Hypertens. 2021(23): 218–231. DOI: 10.1111/jch.-14146.
- Sunjaya AP, Allida SM, Di Tanna GL, Jenkins C (2021). Asthma and risk of infection, hospitalization, ICU admission and mortality from COVID-19: Systematic review and meta-analysis. J Asthma. 1:1-14. DOI: 10.1080/0277-0903.2021.1888116.
- Topless RK, Phipps-Green A, Leask M, Dalbeth N, Stamp LK, Robinson PC, Merriman TR (2021). Gout, rheumatoid arthritis, and the risk of death related to coronavirus disease 2019: an analysis of the UK Biobank. ACR Open Rheumatol. 3(5): 333-340. DOI: 10.1002/acr2.11252.
- Trabulus S, Karaca C, Balkan II, Dincer MT, Murt A, Ozcan SG, Karaali R, et al. (2020). Kidney function on admission predicts in-hospital mortality in COVID-19. PLoS One. 15(9): e02386-80. DOI: 10.1371/journal.pone.023-8680.
- Vaughn VM, Gandhi TN, Petty LA, Patel PK, Prescott HC, Malani AN, Ratz D,

et al. (2021). Empiric antibacterial therapy and community-onset bacterial coinfection in patients hospitalized with coronavirus disease 2019 (COVID-19): a multi-hospital cohort study. Clin Infect Dis. 72(10): e533e541. DOI: 10.1093/cid/ciaa1239.

- WHO (2020a). COVID-19 Weekly Epidemiological Update 22. World Health Organization. 1–3. Retrieved from: https://www.who.int/docs/-defaultsource/coronaviruse/situation-reports/weekly_epidemio-logical_update_2-2.- pdf.
- Williamson EJ, Walker AJ, Bhaskaran K, Bacon S, Bates S, Morton CE, Curtis HJ (2020). Factors associated with COVID-19-related death using Open-SAFELY. Nature. 584: 430–436. https://doi.org/10.1038/s4158-6-02-0-2521-4
- Xu X, Yu C, Qu J, Zhang L, Jiang S, Huang D, Chen B, et al. (2020). Imaging and clinical features of patients with 2019 novel coronavirus SARS-CoV-2. Eur J Nucl Med Mol Imaging. 47(5): 1275-1280. DOI: 10.1007/s00259-020-04-735-9.
- Yehia BR, Winegar A, Fogel R, Fakih M, Ottenbacher A, Jesser C, Bufalini A, et al. (2020). Association of race with mortality among patients hospitalized with coronavirus disease 2019 (COV-ID-19) at 92 US Hospitals. JAMA Netw Open. 3(8): e2018039. DOI: 10.1001-/jamanetworkopen.2020.18-039
- Zhou F, Yu T, Du R, Fan G, Liu Y, Liu Z, Xiang J, et al. (2020). Clinical course and risk factors for mortality of adult inpatients with COVID-19 in Wuhan, China: a retrospective cohort study. Lancet. 395(10229): 1054-1062. DOI: 10.1016/S0140-6736(20)30566-3.